

Stainless hollow sections



Contents

Services About Stalatube	3
Chemical compositions	4
Mechanical properties	4
Roll-formed hollow sections	6
Austenitic 304, 304L, 316L	6
High-strength austenitic 301LN	8
Ferritic S40977	10
Lean Duplex and duplex S32101, S32304, S32205	11
Press brake hollow sections	12
304. 304L 316L S32101. S32304. S32205	13



Services

Technical consultation

Our experienced staff have extensive know-how on all matters concerning stainless steel. If you have any doubts or questions about stainless steel materials, processing or welding, we are always willing to assist. Do not hesitate to contact us!

Testing and certification

Get precise documentation, certifications, test reports or other statements for needed purpose. The traceability of our products is always accurate.

Tolerances

Cut to length service	13 - 60 ft, tolerance -0"/+ .78"
Precise cutting	.78" - 29.5 ft, tolerance \pm .04" ≥ 29.5 ft, tolerance depends on the length
Angle cutting	30-90°, tolerance ±1°
Laser cutting	± .02"

Surface enhancement

Surface finish is an essential part of the outlook, durability and functionality of a stainless steel structure. It is even possible to make surfaces more hygienic where necessary.

Polishing	Ra [μin]
Grit 180	59-75
Grit 220/240	39-55
Grit 320	24-35
Polished tubes are single-packed: for dimensions ≤ 2.5 "x 2.5" packing in plastic sleeve and for plastic foil	r > 2.5" x 2.5" in
Bundles are packed with plastic foil, plastic bands and corn	er protections.
Pickling	
Dip pickling	
Bundles are packed with plastic foil, plastic bands and corn	er protections

Other optional services
Corner polishing and special surfaces by request

About Stalatube

Stalatube is a manufacturer of highly developed stainless steel hollow sections, profiles and components. We are known worldwide as the leading provider of stainless steel solutions. With a global presence, in-depth material expertise and the world's widest product portfolio in stainless square and rectangular hollow sections, we help customers connect the most suitable product with their application or project - in even the most complex of cases. Our customizable, environmentally conscious solutions are here to build a better future. We believe that by working with customers and investing in R&D, anything is possible.

For over 50 years of pioneer work in the industry, we have built an international distribution network covering all continents and over 50 countries. Our head office and main production facility is in Finland, sales offices are in the USA and Netherlands, a R&D office in Turkey, and a production facility for further processed products in Poland. To assist you in being the best, we provide world-class stainless steel know-how, cutting-edge technology and a full range of professional services.

USE OUR STRENGTH!



Chemical composition

(% by mass, maximum values unless indicated otherwise)

Austonitis (fulfille the et	andards ASI	M A554 and	ASTM ADAO	(240M)						
Austenitic (ruiniis the st	anuarus As i	M A334 and	A31W A24U/	24UNI)				ı		
MT	C	Mn	Р	S	Si	Cr	Ni	Мо	N	Others	PRE
304	0.07	2.00	0.045	0.030	0.75	18.0-19.5	8.0-10.5		0.10		18
304L	0.03	2.00	0.045	0.030	0.75	18.0-19.5	8.0-12.0		0.10		18
316L	0.03	2.00	0.045	0.030	0.75	16.0-18.0	10.0-14.0	2.00-3.00	0.10		20
301LN 1)	0.03	2.00	0.045	0.030	1.00	16.5 - 18.5	6.0 - 8.0		0.07 - 0.20		20
Ferritic (ful	fills the stan	dard ASTM A	A240/240M)			,					
UNS	С	Mn	Р	S	Si	Cr	Ni	Мо	N	Others	PRE
S40977	0.03	1.50	0.040	0.015	1.00	10.5-12.5	0.3-1.0		0.03		12
Lean Duple	x and duple	κ (fulfills the	standards A	STM A554 ar	nd ASTM A24	10/240M)					
UNS	С	Mn	Р	S	Si	Cr	Ni	Мо	N	Others	PRE
S32101	0.04	4.0-6.0	0.04	0.03	1.00	21.0-22.0	1.35-1.70	0.10-0.80	0.20-0.25	Cu 0.10-0.80	26
S32304	0.03	2.50	0.04	0.03	1.00	21.5-24.5	3.0-5.5	0.05-0.6	0.05-0.20	Cu 0.05-0.60	28
S32205	0.03	2.00	0.04	0.02	1.00	22.0-23.0	4.5-6.5	3.0-3.5	0.14-0.20		35


¹⁾ Fulfills the standard EN 10088-2 and ASTM A240

Mechanical properties

Roll-formed hollow sections | Standard strength class

Fulfills the standards EN 10088-2 and EN 10088-4 (Measured from coil, minimum values unless indicated otherwise)

Austenitic	, , , , , , , , , , , , , , , , , , , ,	rea from con, minimam varaes ar		
МТ	0.2 % - proof strength Rp0.2 ksi (MPa)	Tensile strength Rm ksi (MPa)	Elongation A50 %	
304	30 (205)	75 (515)	40	
304L	25 (170)	70 (485)	40	
316L	25 (170)	70 (485)	40	
High-strength austenitic				
UNS / type	0.2 % - proof strength Rp0.2 ksi (MPa)	Tensile strength Rm ksi (MPa)	Elongation A50 %	
S30153 / 301LN	50 (350)	94 - 123 (650-850)	40	
Ferritic				
UNS	0.2 % - proof strength Rp0.2 ksi (MPa)	Tensile strength Rm ksi (MPa)	Elongation A50 %	
S40977	41 (280)	65 (450)	18	
Lean Duplex and duplex				
UNS	0.2 % - proof strength Rp0.2 ksi (MPa)	0.2 % - proof strength Rp0.2 ksi (MPa)	Tensile strength Rm ksi (MPa)	Elongation A50 %
S32101	T ≤ 0.187 in. (5 mm) T > 0.187 in. (5 mm)	77 (530) 65 (450)	101 (700) 94 (650)	30 30
S32304		58 (400)	87 (600)	25
S32205		65 (450)	95 (655)	25



Mechanical properties | Enhanced strength class

Measured from tube, minimum	values .		
Austenitic			
Available in steel grades 304, 304	L and 316L		
Tube	0.2 % - proof strength Rp0.2 ksi (MPa)	Tensile strength Rm ksi (MPa)	Elongation A5 %
STALA350 1)	50 (350)	87 (600)	30
High-strength austenitic			
Available in steel grade 301LN			
Tube	0.2 % - proof strength Rp0.2 ksi (MPa)	Tensile strength Rm ksi (MPa)	Elongation A5 %
STALA350	50 (350)	87 (600)	30
STALA500	70 (500)	108 (750)	25
Ferritic			
Available in steel grade UNS S40	977		
Tube	0.2 % - proof strength Rp0.2 ksi (MPa)	Tensile strength Rm ksi (MPa)	Elongation A5 %
STALA400F ²⁾	58 (400)	65 (450)	10
Lean Duplex			
Available in steel grade UNS S32	10		
Tube	0.2 % - proof strength Rp0.2 ksi (MPa)	Tensile strength Rm ksi (MPa)	Elongation A5 %
STALA630D 3)	91 (630)	108 (750)	20

¹⁾ Available for dimensions up to 4"x 4"x .25"/5"x 3"x .25" ²⁾ Available for dimensions up to 4"x 4"x .18"/5"x 3"x .18" ³⁾ Available for dimensions up to 4"x 4"x .12"/5"x 3"x .12"

Roll-formed hollow sections

Austenitic 304, 304L, 316L

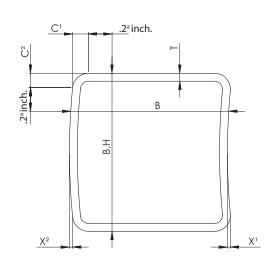
Delivery condition	
Forming	Cold formed (roll-formed)
Welding process	TIG/Plasma, Laser or HF
Weld condition	External weld bead removed

Bundle packing	
Plastic bands	
Plastic foil	

Tube marking	
Ink-jet marking on tube	Stalatube Oy made in Finland, steel grade, dimensions, coil number, production week/year, welding operator
Bundle tag	Dimensions, steel grade, surface condition, bundle size, batch id, coil number, bundle number

Surface condition
Brushed (Stalazzo), when tube dimension is $\leq 4"x4"x0.25"$
As welded (unpol), when tube dimension is >4 "x4"x0.25"

Tolerances (according to ASTM A554) Outside dimensions h, b in. (mm)	
Largest outside dimensions	Tolerance
to 1 1/4 (31.8) incl.	+/015" (0.38 mm)
Over 1 ¼ to 2 ½ (31.8 to 63.5) incl.	+/020" (0.51 mm)
Over 2 ½ to 5 ½ (63.5 to 139.7) incl.	+/030" (0.76 mm)
Over 5 ½ to 8 (139.7 to 203.2) incl.	+/060" (1.52 mm)
Over 8 (203.2) 1)	+/8 % x side length
Thickness	+/- 10 %
Squareness	.006 x longest side
Concavity/convexity (X1 /X2)	Included in outside dimensions
External corner radius	
Wall thickness in. (mm)	Max external corner radius in. (mm)
Over .020 to .049 (0.51 to 1.24) incl.	3/32 (2.4)
0 0.40 +- 0.05 (1.24 +- 1.05) :	
Over .049 to .065 (1.24 to 1.65) incl.	1/8 (3.2)
Over .049 to .065 (1.24 to 1.65) Incl. Over .065 to .083 (1.65 to 2.11) incl.	1/8 (3.2) 9/64 (3.6)
,	, ,
Over .065 to .083 (1.65 to 2.11) incl.	9/64 (3.6)
Over .065 to .083 (1.65 to 2.11) incl. Over .083 to .095 (2.11 to 2.42) incl.	9/64 (3.6) 3/16 (4.8)
Over .065 to .083 (1.65 to 2.11) incl. Over .083 to .095 (2.11 to 2.42) incl. Over .095 to .109 (2.42 to 2.77) incl.	9/64 (3.6) 3/16 (4.8) 13/64 (5.2)
Over .065 to .083 (1.65 to 2.11) incl. Over .083 to .095 (2.11 to 2.42) incl. Over .095 to .109 (2.42 to 2.77) incl. Over .109 to .134 (2.77 to 3.40) incl.	9/64 (3.6) 3/16 (4.8) 13/64 (5.2) 7/32 (5.6)
Over .065 to .083 (1.65 to 2.11) incl. Over .083 to .095 (2.11 to 2.42) incl. Over .095 to .109 (2.42 to 2.77) incl. Over .109 to .134 (2.77 to 3.40) incl. Over .134 to .156 (3.40 to 3.96) incl.	9/64 (3.6) 3/16 (4.8) 13/64 (5.2) 7/32 (5.6) 1/4 (6.4)
Over .065 to .083 (1.65 to 2.11) incl. Over .083 to .095 (2.11 to 2.42) incl. Over .095 to .109 (2.42 to 2.77) incl. Over .109 to .134 (2.77 to 3.40) incl. Over .134 to .156 (3.40 to 3.96) incl. Over .156 to .200 (3.96 to 5.08) incl.	9/64 (3.6) 3/16 (4.8) 13/64 (5.2) 7/32 (5.6) 1/4 (6.4) 3/8 (9.5)



 $^{\rm a}$ This dimension is maximum when measuring B or H and minimum when measuring T

Square		Weight [LB/	/FT]						
НхЕ	3 [in.]	.060	.080	.120	.180	.250	.312	.375	.500
1	1	0.779	1.022	1.483					
1.25	1.25	0.984	1.294	1.891					
1.5	1.5	1.188	1.567	2.300	3.336				
2	2	1.597	2.111	3.117	4.562	5.931			
2.5	2.5	2.005	2.656	3.934	5.788	7.565			
3	3		3.201	4.751	7.013	9.199			
3.5	3.5			5.568	8.239	10.834			
4	4			6.385	9.465	12.468	16.354	20.106	
5	5			8.020	11.917	15.737	20.713	25.554	
6	6				14.368	19.005	25.071	31.002	36.798
8	8				19.271	25.543	33.787	41.897	49.873
10	10					32.080	42.503	52.793	62.947
12	12					38.617	51.220	63.689	76.022

Sizes marked in **bold** are available in high-strength class STALA350.

Recta	ngular	Weight [LB	/FT]						
HxE	3 [in.]	.060	.080	.120	.180	.250	.312	.375	.500
1.5	1	0.984	1.294	1.891					
2	1	1.188	1.567	2.300					
2	1.5	1.392	1.839	2.708					
3	1	1.597	2.111	3.117					
3	1.5		2.384	3.526					
3	2		2.656	3.934	5.788	7.565			
4	2		3.201	4.751	7.013	9.199			
4	3			5.568	8.239	10.834			
5	2			5.568	8.239	10.834			
5	3			6.385	9.465	12.468			
6	2				9.465	12.468			
6	3				10.691	14.102			
6	4				11.917	15.737	20.713	25.554	
8	2				11.917	15.737			
8	4				14.368	19.005	25.071	31.002	
8	6				16.820	22.274	29.429	36.450	43.335
10	2				14.368	19.005			
10	4				16.820	22.274	29.429	36.450	
10	6					25.543	33.787	41.897	49.873
10	8					28.811	38.145	47.345	56.410
12	4				19.271	25.543	33.787	41.897	
12	6					28.811	38.145	47.345	
12	8					32.080	42.503	52.793	62.947
12	10					35.348	46.861	58.241	69.485
14	6					32.080	42.503	52.793	62.947
14	8					35.348	46.861	58.241	69.485
14	10					38.617	51.220	63.689	76.022
16	8					38.617	51.220	63.689	76.022

Other dimensions may also be possible on request. Sizes marked in **bold** are available in high-strength class STALA350.

Tolerances (according to ASTM A 554)	
Twist	
Largest size, in. (mm)	Twist in 3 feet, max, in. (mm/m)
Under 1/2 (12.7)	.050 (1.4)
1/2 to 1 1/2 (12.7 to 38.1) incl.	.075 (2.1)
Over 1 1/2 to 2 1/2 (38.1 to 63.5) incl.	.095 (2.6)
Over 2 1/2 to 4 (63.5 to 101.6) incl.	.125 (3.5)
Over 4 to 6 (101.6 to 152.4) incl.	.250 (6.9)
Over 6 (152.4)	.375 (10.4)
Standard length	20'(6.1 m)
Length tolerance	-0"/+ .78"(-0 mm/+20 mm)
Straightness	.075"/ 3 ft (2.1 mm/1 m)

High-strength austenitic 301LN

Delivery condition				
Forming	Cold formed (roll-formed)			
Welding process	TIG/Plasma, Laser or HF			
Weld condition	External weld bead removed			

Bundle packing	
Plastic bands	
Plastic foil	

Tube marking					
Ink-jet marking on tube	Stalatube Oy made in Finland, steel grade, dimensions, coil number, production week/year, welding operator				
Bundle tag	Dimensions, steel grade, surface condition, bundle size, batch id, coil number, bundle number				

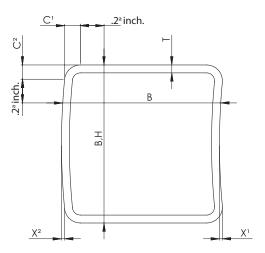
Surface condition
Brushed (Stalazzo), when tube dimension is $\leq 4''x4''x0.25''$
As welded (unpol), when tube dimension is > 4"x4"x0.25"

Tolerances (according to ASTM A554) Outside dimensions h, b in. (mm)	
Largest outside dimensions	Tolerance
to 1 1/4 (31.8) incl.	+/015" (0.38 mm)
Over 1 1/4 to 2 1/2 (31.8 to 63.5) incl.	+/020" (0.51 mm)
Over 2 ½ to 5 ½ (63.5 to 139.7) incl.	+/030" (0.76 mm)
Over 5 ½ to 8 (139.7 to 203.2) incl.	+/060" (1.52 mm)
Over 8 (203.2) 1)	+/8 % x side length
Thickness	+/- 10 %
Squareness	.006 x longest side
Concavity/convexity (X1 /X2)	Included in outside dimensions
External corner radius	
Wall thickness in. (mm)	Max external corner radius in. (mm)
Over .020 to .049 (0.51 to 1.24) incl.	3/32 (2.4)
Over .020 to .049 (0.51 to 1.24) incl. Over .049 to .065 (1.24 to 1.65) incl.	3/32 (2.4) 1/8 (3.2)
, ,	
Over .049 to .065 (1.24 to 1.65) incl.	1/8 (3.2)
Over .049 to .065 (1.24 to 1.65) incl. Over .065 to .083 (1.65 to 2.11) incl.	1/8 (3.2) 9/64 (3.6)
Over .049 to .065 (1.24 to 1.65) incl. Over .065 to .083 (1.65 to 2.11) incl. Over .083 to .095 (2.11 to 2.42) incl.	1/8 (3.2) 9/64 (3.6) 3/16 (4.8)
Over .049 to .065 (1.24 to 1.65) incl. Over .065 to .083 (1.65 to 2.11) incl. Over .083 to .095 (2.11 to 2.42) incl. Over .095 to .109 (2.42 to 2.77) incl.	1/8 (3.2) 9/64 (3.6) 3/16 (4.8) 13/64 (5.2)
Over .049 to .065 (1.24 to 1.65) incl. Over .065 to .083 (1.65 to 2.11) incl. Over .083 to .095 (2.11 to 2.42) incl. Over .095 to .109 (2.42 to 2.77) incl. Over .109 to .134 (2.77 to 3.40) incl.	1/8 (3.2) 9/64 (3.6) 3/16 (4.8) 13/64 (5.2) 7/32 (5.6)
Over .049 to .065 (1.24 to 1.65) incl. Over .065 to .083 (1.65 to 2.11) incl. Over .083 to .095 (2.11 to 2.42) incl. Over .095 to .109 (2.42 to 2.77) incl. Over .109 to .134 (2.77 to 3.40) incl. Over .134 to .156 (3.40 to 3.96) incl.	1/8 (3.2) 9/64 (3.6) 3/16 (4.8) 13/64 (5.2) 7/32 (5.6) 1/4 (6.4)
Over .049 to .065 (1.24 to 1.65) incl. Over .065 to .083 (1.65 to 2.11) incl. Over .083 to .095 (2.11 to 2.42) incl. Over .095 to .109 (2.42 to 2.77) incl. Over .109 to .134 (2.77 to 3.40) incl. Over .134 to .156 (3.40 to 3.96) incl. Over .156 to .200 (3.96 to 5.08) incl.	1/8 (3.2) 9/64 (3.6) 3/16 (4.8) 13/64 (5.2) 7/32 (5.6) 1/4 (6.4) 3/8 (9.5)



Square		Weight [LB/FT]				
H x B [in.]		.120	.180	.250	.312	
2	2	3.117				
2.5	2.5	3.934				
3	3	4.751	7.013			
3.5	3.5	5.568	8.239			
4	4	6.385	9.465	12.468	16.354	
5	5	8.020	11.917	15.737	20.713	
6	6		14.368	19.005	25.071	
8	8		19.271	25.543	33.787	
10	10			32.080	42.503	
12	12			38.617	51.220	

Sizes marked in ${\it bold}$ are available in high-strength class STALA500.



 $^{\rm a}$ This dimension is maximum when measuring B or H and minimum when measuring T

Rectangula	Rectangular					
HxB	H x B [in.]		.180	.250	.312	
3	2	3.934				
4	2	4.751	7.013			
4	3	5.568	8.239			
5	2	5.568	8.239			
5	3	6.385	9.465	12.468		
6	4		11.917	15.737	20.713	
8	4		14.368	19.005	25.071	
8	6		16.820	22.274	29.429	
10	4		16.820	22.274	29.429	
10	6			25.543	33.787	
10	8			28.811	38.145	
12	4		19.271	25.543	33.787	
12	6			28.811	38.145	
12	8			32.080	42.503	
12	10			35.348	46.861	
14	6			32.080	42.503	
14	8			35.348	46.861	
14	10			38.617	51.220	
16	8			38.617	51.220	

Sizes marked in **bold** are available in high-strength class STALA500.

Tolerances (according to ASTM A 554	1)
Twist	
Largest size, in. (mm)	Twist in 3 feet, max, in. (mm/m)
Under 1/2 (12.7)	.050 (1.4)
1/2 to 1 1/2 (12.7 to 38.1) incl.	.075 (2.1)
Over 1 1/2 to 2 1/2 (38.1 to 63.5) incl.	.095 (2.6)
Over 2 1/2 to 4 (63.5 to 101.6) incl.	.125 (3.5)
Over 4 to 6 (101.6 to 152.4) incl.	.250 (6.9)
Over 6 (152.4)	.375 (10.4)
Standard length	20' (6.1 m)
Length tolerance	-0"/+ .78"(-0 mm/+20 mm)
Straightness	.075"/ 3 ft (2.1 mm/1 m)

Ferritic S40977

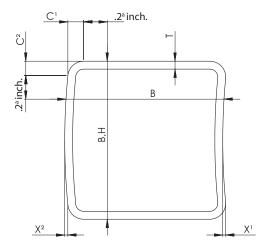
Delivery condition	
Forming	Cold formed (roll-formed)
Welding process	TIG/Plasma, Laser or HF
Weld condition	External weld bead removed

Tube marking	
Ink-jet marking on tube	Stalatube Oy made in Finland, steel grade, dimensions, coil number, production week/year, welding operator
Bundle tag	Dimensions, steel grade, surface condition, bundle size, batch id, coil number, bundle number

Bundle packing	
Plastic bands	

Surface condition	
As welded (unpol)	

Tolerances (according to EN 10219-2)				
Characteristic	Tolerance			
Outside dimensions, B and H	B,H < 4": ± 1%, min ± .02" B,H ≥ 4": ± 0.8 %			
Concavity / Convexity	Max. 0.8 % with minimum of .02"			
Wall thickness, T	± 10 %			
Squareness of side	90° ± 1°			
External corner profile (C1, C2)	1.5T - 2.5T			
Length	Tolerance B,H < 4": \pm 1%, min \pm .02" B,H \geq 4": \pm 0.8 % Max. 0.8 % with minimum of .02" \pm 10 %			
Straightness	0.15 % of total length			
Twist	.08" + .02"/ft			



 $^{\rm a}$ This dimension is maximum when measuring B or H and minimum when measuring T

Square		Weight [LB/FT]						
H x B [in.]		.060	.080	.120	.180	.250		
1	1	0.722	0.928					
1.25	1.25	0.922	1.195	1.687				
1.5	1.5	1.123	1.462	2.087				
2	2	1.523	1.996	2.888				
2.5	2.5			3.690	5.297			
3	3			4.491	6.499			
3.5	3.5			5.292	7.701	10.311		
4	4			6.093	8.902	11.980		

Sizes marked in **bold** are available in enhanced strength class STALA400F.

Rectangular		Weight [LB/FT]						
H x B [in.]		.060	.080	.120	.180	.250		
1.5	1	0.922	1.195					
2	1	1.123	1.462					
2	1.5	1.323	1.729	2.488				
2.5	1	1.323	1.729					
2.5	1.5	1.523	1.996	2.888				
3	1	1.523	1.996					
3	2		2.530	3.690	5.297			
4	2		3.064	4.491	6.499			
4	3		3.598	5.292	7.701	10.311		
5	3			6.093	8.902	11.980		

Sizes marked in **bold** are available in high-strength class STALA400F.

Lean Duplex and duplex S32101, S32304, S32205

Delivery condition	
Forming	Cold formed (roll-formed)
Welding process	TIG/Plasma, Laser or HF
Weld condition	External weld bead removed

Weld condition	External weld bead removed	Bundle tag	Bundle tag	Dimensions, steel grade, surface condition, bundle size, batch id, coil number, bundle number	
Bundle packing			Surface condition		
Plastic bands			Brushed (Stalazzo), when tube dimension is $\leq 4"x4"x0.25"(100x100x6 \text{ mm})$		

Tube marking Ink-jet marking on tube

Plastic foil		As welded (unpol), when tube dimension is $> 4"x4"x0.25"(100x100x6 \text{ mm})$
All dimensions are available in steel grade \$32101.		
Sizes marked in bold are available in high-strength class STALA6301	D	

Tolerances (according to EN 102	219-2)		
Characteristic	Tolerance		
Outside dimensions, B and H	"B,H < 4"": ± 1%, min ± .02"" B,H ≥ 4": ± 0.8 %"		
Concavity / Convexity	Max. 0.8 % with minimum of .02"		
Wall thickness, T	± 10 %		
Squareness of side	90° ± 1°		
External corner profile (C1, C2)	B + H ≤ 8": 1.5T - 2.5T B + H > 8" and T ≤ .16" 2T - 3T B + H > 8" and T > .16": 1.5T - 2.5T		
Length	"Standard length 20' tolerance -0"/+ .78""		
Straightness	0.15 % of total length		
Twist	.08" + .02"/ft		

Square		Weight	[LB/FT]				
НхЕ	3 [in.]	.060	.080	.120	.180	.250	.312
1	1	0.731	0.940				
1.25	1.25	0.934	1.210				
1.5	1.5	1.137	1.481				
2	2	1.543	2.022	2.926			
2.5	2.5		2.563	3.737			
3	3		3.104	4.549			
3.5	3.5			5.361	7.801		
4	4			6.172	9.018	12.135	
5	5			7.795	11.453	15.517	
6	6			9.418	13.887	18.898	
8	8				18.757	25.662	31.95
10	10					32.425	40.035
12	12					39.188	48.476

All dimensions are available in steel grade \$32101. Sizes marked in **bold** are available in high-strength class STALA630D.

	C ¹	2ª inch.	
Ü		-	
-E			
.2ª inch.		B	
		B, H	
)	X ²	, x'	

Stalatube Oy made in Finland, steel grade, dimensions, coil number, production week/year, welding operator

 $^{\rm a}$ This dimension is maximum when measuring B or H and minimum when measuring T

Rectan	gular	Weight [LB/FT]]						
HxE	H x B [in.]		.080	.120	.180	.250	.312	
1.5	1	0.934	1.210					
2	1	1.137	1.481					
2	1.5	1.340	1.751	2.520				
3	1	1.543	2.022					
3	2		2.563	3.737				
4	2		3.104	4.549				
4	3		3.645	5.361				
6	4			7.795	11.453	15.517		
8	4			9.418	13.887	18.898		
10	6				18.757	25.662		
12	4				18.757	25.662		
12	8					32.425	40.035	
16	8					39.188	48.476	

Press brake hollow sections

304, 304L, 316L, S32101, S32304, S32205

Press brake hollow sections in duplex grades are available for dimensions with T=0.25 -0.5" and H=6 -20"

Delivery condition	
Forming	Press brake, made of two U or J profiles
Welding process	TIG/Plasma, Laser, or HF

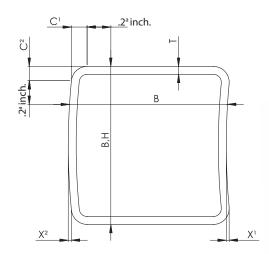
Bundle packing	
Plastic bands	
Corner protection	

Tube marking						
Marking on tube	Stalatube Oy made in EU, steel grade, dimensions, coil or plate number, production week / year					
Bundle tag	Dimensions, steel grade, surface condition, bundle size, batch id, coil or plate number, bundle number					

Surface condition	
As welded (unpol) and pickled	

Tolerances	
Characteristic	Tolerance
Outside dimensions, B and H	±1.0 %, min ± .004"
Concavity / Convexity, X1 , X2	Max. 0.8%
Wall thickness, T	± 10 %
Squareness of sides	90° ± 1°
External corner profile, C1, C2	Max 3T
Length (Standard 20 ft)	-0 /+ .4"
Straightness	.04"/3 ft
Twist	.08" + .02"/3 ft
External weld bead	Width: Max 2T, Height: Max .08"

Square		Weight [LB/FT]							
HxB	[in.]	.180	.250	0.312	.375	.500	.625		
5	5	11.50	15.53	18.89					
6	6	13.97	18.96	23.17	27.24	34.73			
7	7	16.44	22.38	27.44	32.38	41.58			
8	8	18.90	25.81	31.71	37.52	48.43			
10	10	23.83	32.66	40.26	47.79	62.13			
12	12	28.77	39.51	48.81	58.06	75.83	92.79		
14	14		46.36	57.36	68.34	89.53	109.92		
16	16		53.21	65.91	78.61	103.23	127.04		
20	20		66.90	83.00	99.16	130.62	161.29		




 $^{\rm a}$ This dimension is maximum when measuring B or H and minimum when measuring T

304, 304L, 316L, S32101, S32304, S32205

Rectangular		Weight [LB/FT]						
HxB	[in.]	.180	.250	.312	.375	.500	.625	
6	3	10.27	13.82					
7	4	12.74	17.24	21.03				
8	4	13.97	18.96	23.17				
10	6	18.90	25.81	31.71	37.52	48.43		
12	4	18.90	25.81	31.71				
12	8	23.83	32.66	40.26	47.79	62.13		
14	6	23.83	32.66	40.26	47.79	62.13		
14	10	28.77	39.51	48.81	58.06	75.83		
16	4	23.83	32.66	40.26				
16	12		46.36	57.36	68.34	89.53	109.92	
18	6		39.51	48.81	58.06	75.83		
20	4		39.51	48.81				
20	8		46.36	57.36	68.34	89.53		
20	12		53.21	65.91	78.61	103.23	127.04	
20	16		60.06	74.46	88.89	116.93	144.17	

Tube weights (lb/ft) are calculated for grades 304 and 304L, for grade 316L the weight has to be multiplied by factor 8.0/7.9. Intermediate dimensions within range are available by request f.ex. 8.5"x8.5"x.5"



The best stainless steel solutions to answer your needs.

Over the past 50 years, we've gained the expertise, created the world's widest range of hollow sections and developed a global distribution network to be able to serve you in all corners of the globe, even in the most demanding projects and applications.

